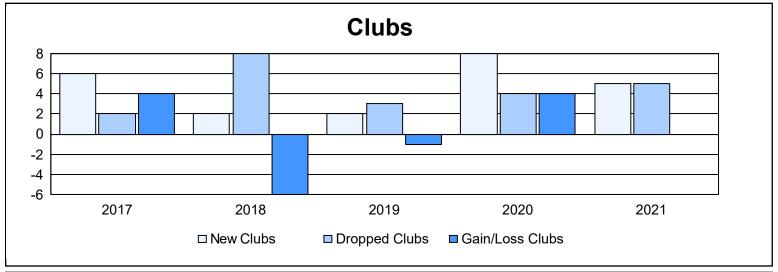
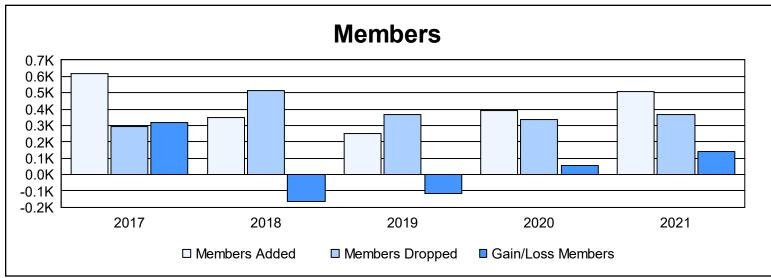
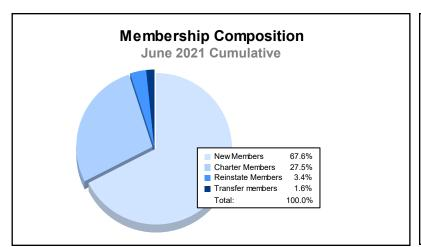
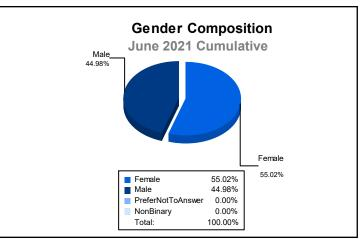
District H 4 As of June 2021 Cumulative

Year	New Clubs	Dropped Clubs	Gain/ Loss Clubs	New Members	Charter Members	Reinstate Members	Transfer Members	Total Member Added	Total Members Dropped	Gain/ Loss Members
2016-2017	6	2	4	458	149	7	1	615	294	321
2017-2018	2	8	-6	227	50	64	7	348	515	-167
2018-2019	2	3	-1	179	48	8	14	249	366	-117
2019-2020	8	4	4	184	189	13	8	394	337	57
2020-2021	5	5	0	342	139	17	8	506	365	141
Average	5	4	0	278	115	22	8	422	375	47









MBR0065 Page 2 of 2 8/17/2021 9:40:43AM